Twitter Thread by JayneshKasliwal





3 Ways to Ride the Complete Trend in a Stock

- 1. Supertrend
- 2. Moving Averages
- 3. Relative Strength

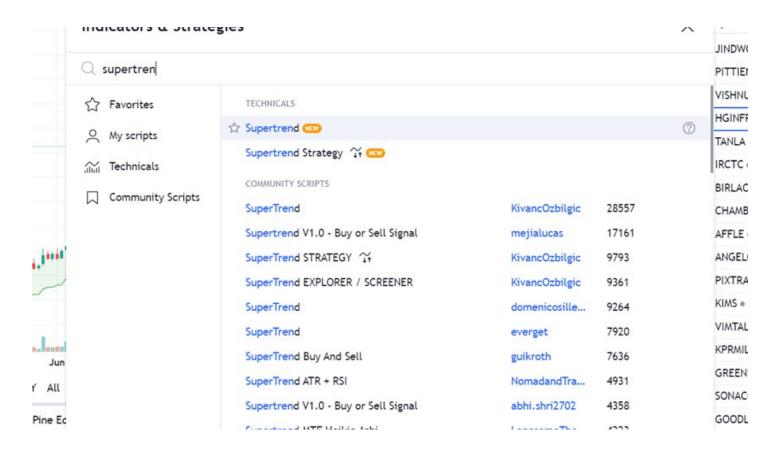
A Thread ■ With Examples

Retweet Comment and Share:)

SuperTrend:

It is TrendFollowing Indicator That generates Buy / Sell signals based on the ATR value or volatility of the stock

Supertrend also works as a trailing stop-loss for the existing trades Best on daily time frame 2/n

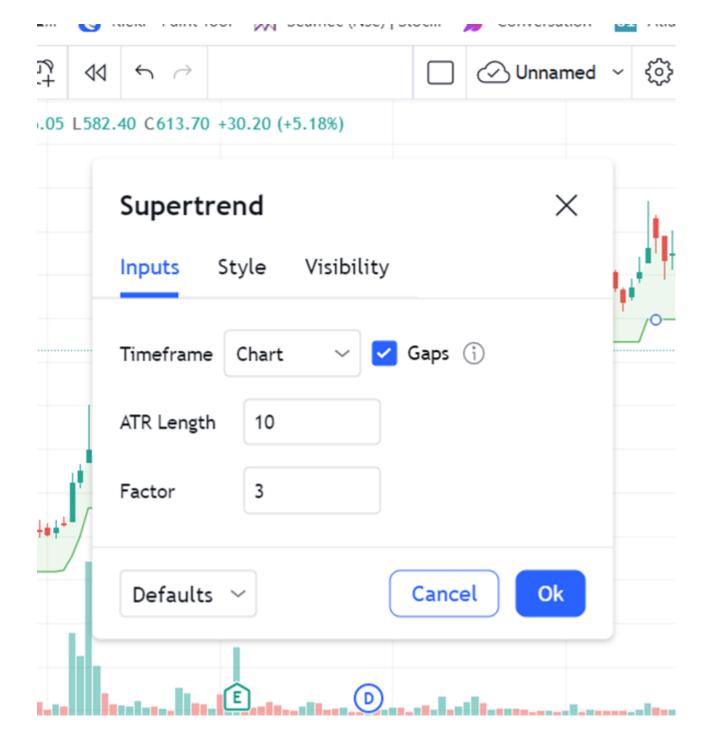


Supertrend Conditions

Works Best on 10, 3 settings

One can try and backtest on 10,2 at own also!

Doesnt Work well in Sideways Zone as it is trend following indicator



- 1. Works Best In trending Markets
- 2. Keep Riding the trend till Supertrend Turns Red
- 3. Use Price Action to Enter and Supertrend As Trailing Stoploss
- 4. Sometimes Gives Multiple Signals Where you can take Small Stoploss .

Example:



Supertrend to be avoided in Sideways markets as it gives a lot of false Signals .

Use Normal Support Resistance as Stoploss in this case 5/n



3. Moving average stoploss

The "well known" moving averages, such as the 50, 100, 200 daily moving averages act as natural support and resistance.

21 ema Momentum Trades50 ema short term trades200 ema positional trades200 Weekly ema Long term trades6/n



Shouldn't be used in sidways stocks , either it should be clear uptrend or clear downtrend Stock Will Give multiple Signals which has to be ignored

Red 21 ema Green 50 ema 7/n



Heres A Tweet about how avoid Big Losses in trading https://t.co/9DddEjPcy8 8/n

How to Avoid Big Losses In trading?

- 1. Avoid Stocks Below 200 ema
- 2. Sell Stocks in Stage 4 Down Trend
- 3. Dont Trade Stocks that are moving in Circuits
- 4. Avoid News based Trading

A thread With examples\U0001f516

Retweet to Educate Your Trading Friends!

1/n

— JayneshKasliwal (@JayneshKasliwal) January 29, 2022

What is Relative Strength?

- ■Relative strength is a strategy used in momentum investing and in identifying value stocks.
- ■It focuses on investing in stocks or other investments that have performed well relative to the market as a whole or to a relevant benchmark



Conditions of Relative Strength
Relative Strength has a reference zero line
Line >0 Stock is Outperforming
Line <0 Stock is Underperforming

RS period 65 as we have around 65 trading days in 3 month RS reference as Nifty50 as benchmark index as 10/n



17 TradingView

How to apply in #tradingview

Type

"Relative Strength"

Choose any

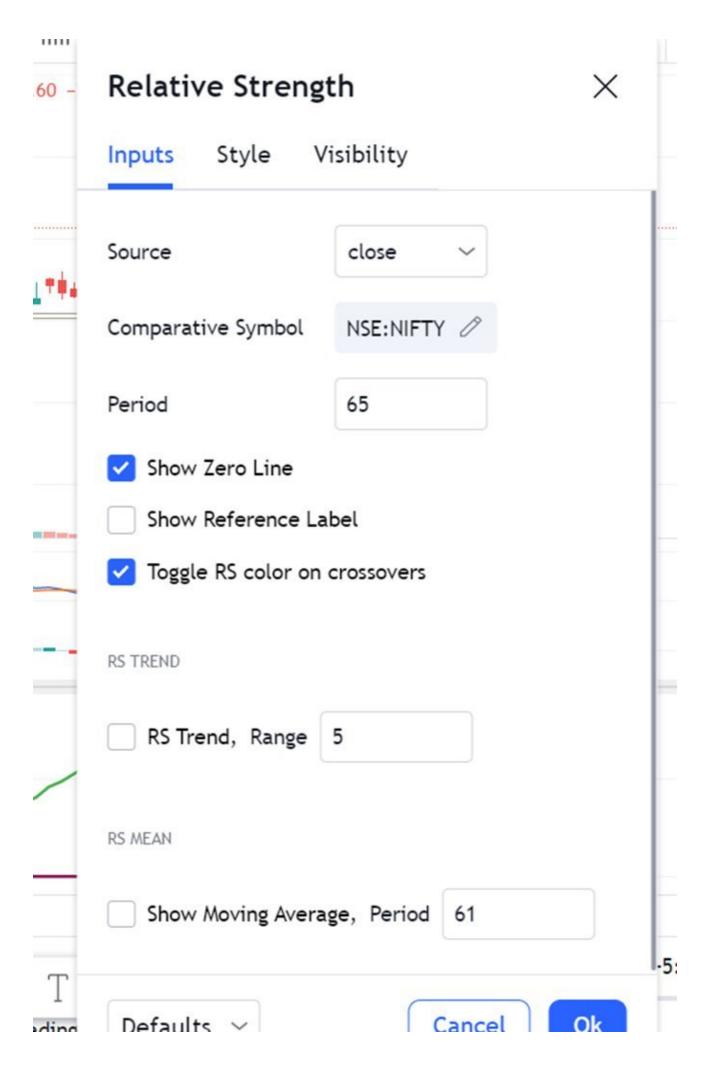
By bharattrader

By traderlion

By Modhelius

I use by bharattrader

In setting use 65 period



Keep Holding Stocks Till RS is positive to Stay in Complete Trend .
Use 123 for Longer form of trading
Works well in all Markets and all Conditions
12/n



17 TradingView

Follow me @JayneshKasliwal fo more such Content

Telegram : https://t.co/hBM8WK4PWA
Youtube : https://t.co/ohcOUX3ppd